

System development for saving data system

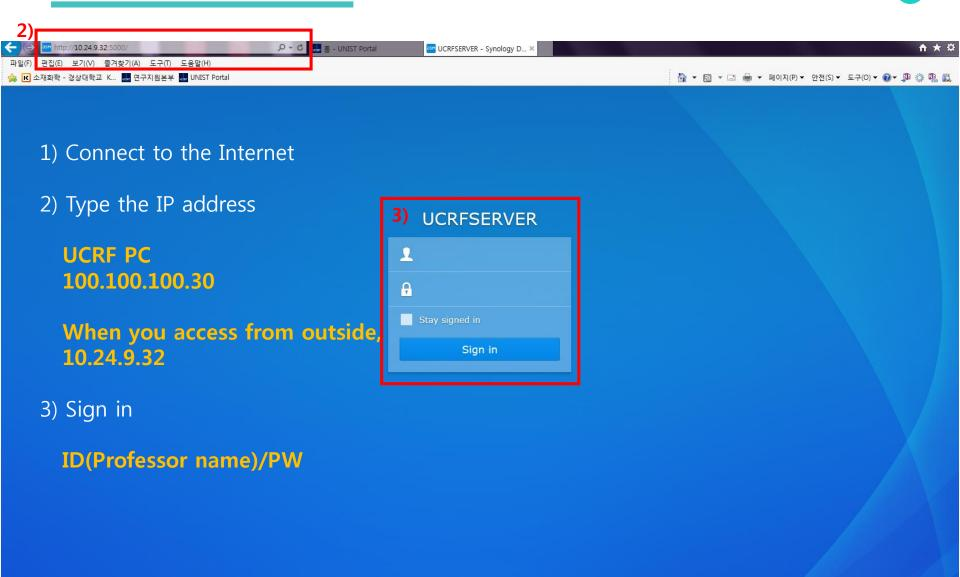
March 7, 2018



The purpose of new system

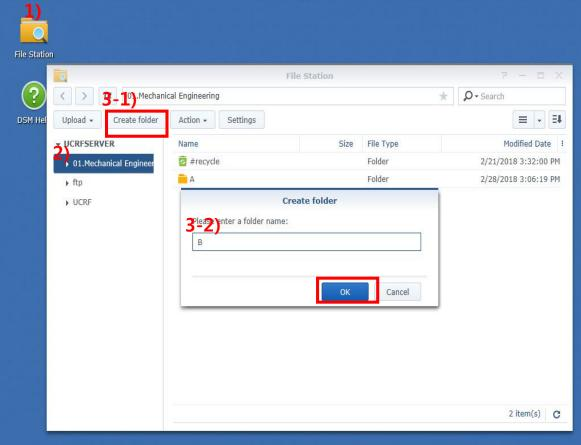
- Recent problems for sending data
- 1. The shortage of storage capacity in established server
- 2. Bad connection from equipment PC to server
- 3. Everyone can access all files. (weak security)
- NAS system can solve those problems

- How to use the NAS server
- 1. Create new ID/PW for labs
- 2. Create new folder and data management
 - * Create ID and folder as professor's name ex) Parkjihye (family name-second name)
 - * UCRF staff will Create ID for labs. Do not make it by yourself.



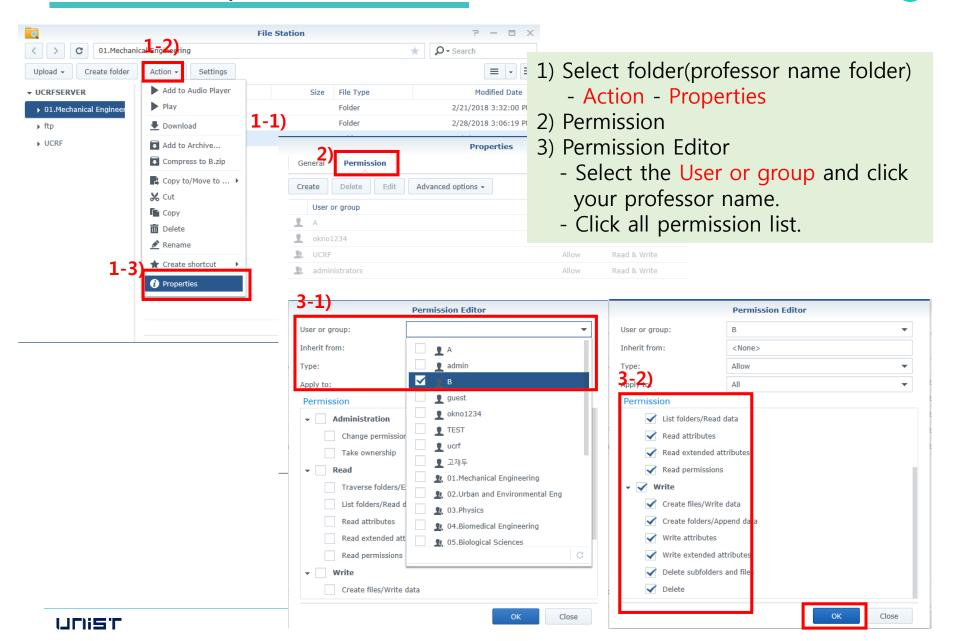
사용자 폴더 생성



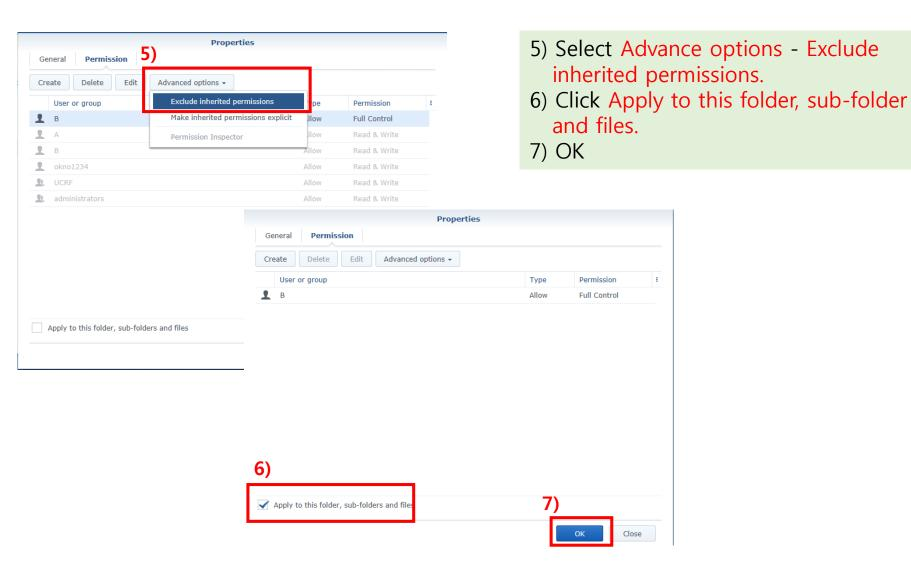


- 1) File Station
- Select the Graduate School
- 3) Create folder
 - The folder name should be same with the ID(professor name).
 - You can make sub-folder and files freely.

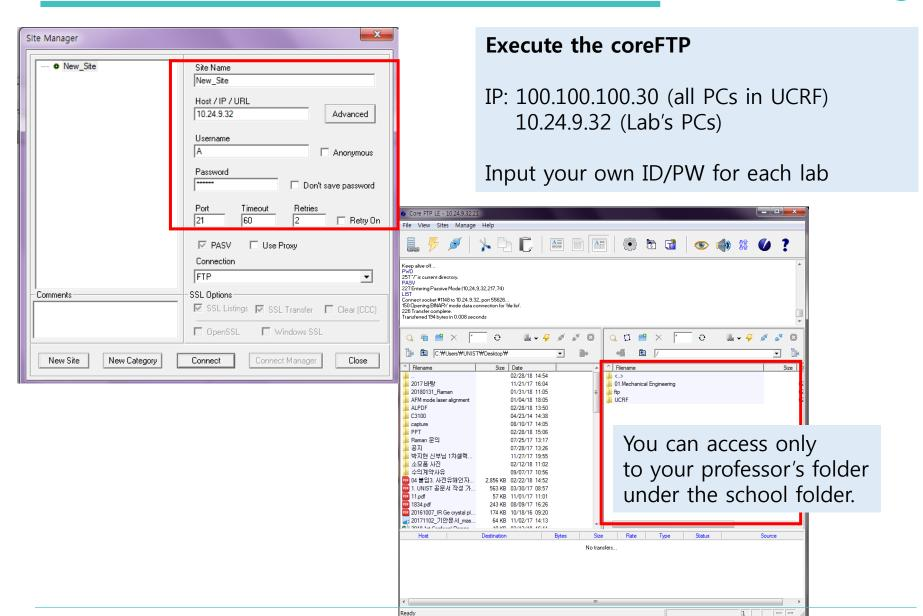
How to set the permission to folders



How to set the permission to folders



More easier way to contact new server using coreFTP



18.02.14. 18.02.23. 18.03.07. 18.03.23.

NAS Installation NAS Presentation for UCRF staffs NAS Presentation for self-users to create ID/PW for labs

Notice

- 1. Please create ID/PW for Labs until March 23th Fri. at 17:00.
- 2. The test will be done until April 1st Sun.
- 3. Previous Core FTP will be terminated until April 2nd Monday at 11:00.